

MAGIQ 4 CELL KORONA TRIMLESS

A35133		-	-	-
base number	Color	Finishes	Finish	Reflector
	Temperature	(Diamond)	Ontions	Ontions

1.To build a product code in our configurator select the specify button on the base model # product page

2. To build a manual product code on this datasheet choose from the options listed below in blue font and add the suffix to the base model #

GENERAL

Series: Magiq	
Subseries: Magiq 4 Cell Korona	
Brand: Prolicht	
Division: Architectural	
Mounting Type: Trimless	
Mounting Location: Ceiling	
Subcategory: Downlight	

Division: Architectural Mounting Type: Trimless Mounting Location: Ceiling Subcategory: Downlight PHYSICAL Shape: Rectangle Length (mm): 135 Length (in): 5 ½, 6 Width (mm): 35 Width (in): 1 ¾, 6 Height (in): 2 ½, 6 Ceiling Thickness (mm): 12.5 Ceiling Thickness (in): 1/2 Min. Recessing Depth (mm): 100 Min. Recessing Depth (in): 3 15/16 Light Distribution: Downlight Weight (kg): 0.401 Weight (lbs): 0.88 Fixture Finish: SSR / BKV / CWI / CRY / HAB / LAG / UFT / ITA / RUA / RUR /	
Mounting Location: Ceiling Subcategory: Downlight PHYSICAL Shape: Rectangle Length (mm): 135 Length (in): 5 $\frac{5}{16}$ Width (mm): 35 Width (in): 1 $\frac{3}{6}$ Height (in): 2 $\frac{9}{16}$ Ceiling Thickness (mm): 12.5 Ceiling Thickness (in): 1/2 Min. Recessing Depth (in): 3 $\frac{15}{16}$ Light Distribution: Downlight Weight (kg): 0.401 Weight (lbs): 0.88	Division: Architectural
Subcategory: Downlight PHYSICAL Shape: Rectangle Length (mm): 135 Length (in): 5 $\frac{5}{16}$ Width (mm): 35 Width (in): 1 $\frac{3}{6}$ Height (mm): 65 Height (in): 2 $\frac{9}{16}$ Ceiling Thickness (mm): 12.5 Ceiling Thickness (in): 1/2 Min. Recessing Depth (mm): 100 Min. Recessing Depth (in): 3 $\frac{15}{16}$ Light Distribution: Downlight Weight (kg): 0.401 Weight (lbs): 0.88	Mounting Type: Trimless
PHYSICAL Shape: Rectangle Length (mm): 135 Length (in): 5 % ₁₆ Width (mm): 35 Width (in): 1 3/6 Height (mn): 65 Height (in): 2 % ₁₆ Ceiling Thickness (mm): 12.5 Ceiling Thickness (in): 1/2 Min. Recessing Depth (mm): 100 Min. Recessing Depth (in): 3 15/16 Light Distribution: Downlight Weight (kg): 0.401 Weight (lbs): 0.88	Mounting Location: Ceiling
Shape: Rectangle Length (mm): 135 Length (in): $5^{\frac{5}{2}}_{16}$ Width (mm): 35 Width (in): $1^{\frac{3}{6}}$ Height (mi): $6^{\frac{5}{16}}$ Height (in): $2^{\frac{9}{16}}$ Ceiling Thickness (mm): 12.5 Ceiling Thickness (in): $1/2$ Min. Recessing Depth (mm): 100 Min. Recessing Depth (in): $3^{\frac{15}{2}}_{16}$ Light Distribution: Downlight Weight (kg): 0.401 Weight (lbs): 0.88	Subcategory: Downlight
Length (mm): 135 Length (in): $5^{5}/_{16}$ Width (mm): 35 Width (in): $1^{3}/_{8}$ Height (ini): $2^{9}/_{16}$ Ceiling Thickness (mm): 12.5 Ceiling Thickness (in): $1/2$ Min. Recessing Depth (mm): 100 Min. Recessing Depth (in): $3^{15}/_{16}$ Light Distribution: Downlight Weight (kg): 0.401 Weight (lbs): 0.88	PHYSICAL
Length (in): 5 $\frac{5}{1_{16}}$ Width (mm): 35 Width (in): 1 $\frac{3}{8}$ Height (ini): 65 Height (ini): 2 $\frac{9}{1_{16}}$ Ceiling Thickness (mm): 12.5 Ceiling Thickness (ini): 1/2 Min. Recessing Depth (mm): 100 Min. Recessing Depth (ini): 3 $\frac{15}{1_{16}}$ Light Distribution: Downlight Weight (kg): 0.401 Weight (lbs): 0.88	Shape: Rectangle
Width (mm): 35 Width (in): 1 ³ / _s Height (mm): 65 Height (in): 2 ⁹ / ₁₆ Ceiling Thickness (mm): 12.5 Ceiling Thickness (in): 1/2 Min. Recessing Depth (mm): 100 Min. Recessing Depth (in): 3 ¹⁵ / ₁₆ Light Distribution: Downlight Weight (kg): 0.401 Weight (lbs): 0.88	Length (mm): 135
Width (in): 1 $\frac{3}{4}$ s Height (mm): 65 Height (in): 2 $\frac{9}{4}$ s Ceiling Thickness (mm): 12.5 Ceiling Thickness (in): 1/2 Min. Recessing Depth (mm): 100 Min. Recessing Depth (in): 3 $\frac{15}{4}$ s Light Distribution: Downlight Weight (kg): 0.401 Weight (lbs): 0.88	Length (in): 5 1/16
Height (im): 65 Height (in): 2 $^9/_{16}$ Ceiling Thickness (in): 1/2 Min. Recessing Depth (in): 3 $^{15}/_{16}$ Light Distribution: Downlight Weight (kg): 0.401 Weight (lbs): 0.88	Width (mm): 35
Height (in): 2 % ₁₆ Ceiling Thickness (mm): 12.5 Ceiling Thickness (in): 1/2 Min. Recessing Depth (mm): 100 Min. Recessing Depth (in): 3 ½ ½ ½ ½ ½ ½ ½ ½ ½ ½ ½ ½ ½ ½ ½ ½ ½ ½	Width (in): $1\frac{3}{8}$
Ceiling Thickness (mm): 12.5 Ceiling Thickness (in): 1/2 Min. Recessing Depth (mm): 100 Min. Recessing Depth (in): 3 15/16 Light Distribution: Downlight Weight (kg): 0.401 Weight (lbs): 0.88	Height (mm): 65
Ceiling Thickness (in): 1/2 Min. Recessing Depth (mm): 100 Min. Recessing Depth (in): 3 15/16 Light Distribution: Downlight Weight (kg): 0.401 Weight (lbs): 0.88	Height (in): 2 ⁹ / ₁₆
Min. Recessing Depth (mm): 100 Min. Recessing Depth (in): 3 15/16 Light Distribution: Downlight Weight (kg): 0.401 Weight (lbs): 0.88	Ceiling Thickness (mm): 12.5
Min. Recessing Depth (in): 3 ¹⁵ / ₁₆ Light Distribution: Downlight Weight (kg): 0.401 Weight (lbs): 0.88	Ceiling Thickness (in): 1/2
Light Distribution: Downlight Weight (kg): 0.401 Weight (lbs): 0.88	Min. Recessing Depth (mm): 100
Weight (kg): 0.401 Weight (lbs): 0.88	Min. Recessing Depth (in): 3 ¹⁵ / ₁₆
Weight (lbs): 0.88	Light Distribution: Downlight
	Weight (kg): 0.401
Fixture Finish: SSR / BKV / CWI / CRY / HAB / LAG / UFT / ITA / RUA / RUR /	Weight (lbs): 0.88
	Fixture Finish: SSR / BKV / CWI / CRY / HAB / LAG / UFT / ITA / RUA / RUR /

MIC / FTG / MYG / TWT / LOD / PUS / FRO / FUP / KIA / POP / BLS / SPG / MEY / GOH / GUM / CHC / COM / ABZ / JAG / OBR / MOS / ROR

Holder Finish: WHI / BLK

Fixture Material: Aluminum Die Cast

Cut-out Measurements: 142mm / 5 9/16" x 42mm / 1 5/8"

Upon Request: Unique Ceiling Thickness

ELECTRICAL

Lamp Type: LED (Zhaga Standard)
Input Wattage (W): 14.3
Total Output Wattage (W): 13.3
Dimming: Tri-Mode (Non-Dimming and Phase Dimming (120Vac only) and 0-10V Dimming)
Driver Included: No
Driver Location: Recessed Housing
Driver Type: Constant Current - Universal
Driver Class: Class 2
Housing: See components
Input Voltage (V): 120 - 277
Constant Current (MA): 1050

Number of LEDs: 4

Color Temperature (°K): 2700 / 3000 / 3500 / 4000 Max. Delivered Lumen (lm): 750 / 850 / 862 / 880

CRI: >90 CRI

Lamp Life (hrs): 50000

Upon Request: Special Color Temperature

Reflector°: 8 / 14 / 34

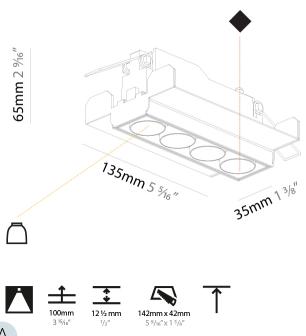
Upon Request: Special Beam Angles

RATINGS AND CERTIFICATIONS

Sartified By in SA Sortified to JUL and FSA-Standard Sww.zaneen.com

PROJECT	
ТҮРЕ	
SPECIFIER	
QUANTITY	
DATE	





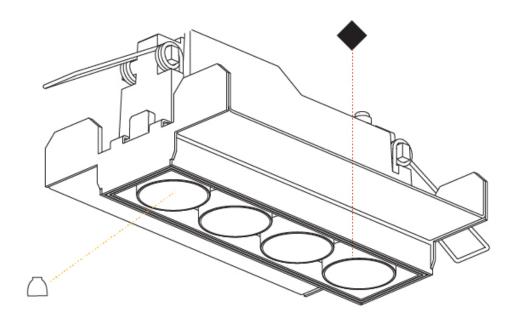




MAGIQ 4 CELL KORONA TRIMLESS

A35133-

PROJECT		
TYPE		
SPECIFIER		
QUANTITY		
DATE		





ZANEEN

MAGIQ 4 CELL KORONA RECESSED

A35148		-	-	-	-	
base number	Color Temperature	Finishes (Diamond)	Finishes (Triangle)	Reflector Options	Finish Options	

1.To build a product code in our configurator select the specify button on the base model # product page

2. To build a manual product code on this datasheet choose from the options listed below in blue font and add the suffix to the base model #

GENERAL

Series: Magiq	
Subseries: Magiq 4 Cell Korona	
Brand: Prolicht	
Division: Architectural	
Mounting Type: Recessed	
Mounting Location: Ceiling	
Subcategory: Downlight	

Mounting Type: Recessed
Mounting Location: Ceiling
Subcategory: Downlight
PHYSICAL
Shape: Rectangle
Length (mm): 145
Length (in): 5 11/16
Width (mm): 45
Width (in): 1 ³ / ₄
Height (mm): 64
Height (in): 2 ½
Ceiling Thickness (mm): 5 - 30
Min. Recessing Depth (mm): 100
Min. Recessing Depth (in): 3 ¹⁵ / ₁₆
Light Distribution: Downlight
Fixture Finish: SSR / BKV / CWI / CRY / HAB / LAG / UFT / ITA / RUA / RUR /

MIC / FTG / MYG / TWT / LOD / PUS / FRO / FUP / KIA / POP / BLS / SPG / MEY / GOH / GUM / CHC / COM / ABZ / JAG / OBR / MOS / ROR

Holder Finish: WHI / BLK

Fixture Material: Aluminum Die Cast

Cut-out Measurements: 138mm / 5 7/16" x 38mm / 1 1/2"

ELECTRICAL

Lamp Type: LED (Zhaga Standard) Input Wattage (W): 14.3 Total Output Wattage (W): 13.3 Dimming: Tri-Mode (Non-Dimming and Phase Dimming (120Vac only)

and 0-10V Dimming)

Driver Included: No

Driver Location: Remote Driver Type: Constant Current - Universal

Driver Class: Class 2

Input Voltage (V): 120 - 277 Constant Current (MA): 1050

LED

Number of LEDs: 4

Color Temperature (°K): 2700 / 3000 / 3500 / 4000

Max. Delivered Lumen (lm): Max 880

Nominal Lumen (lm): 880/950/970/990

CRI: >90 CRI Lamp Life (hrs): 50000

OPTICAL

Reflector°: 8 / 14 / 34

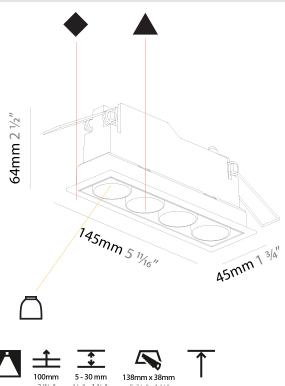
RATINGS AND CERTIFICATIONS

Certified By: CSA Certified to UL and CSA Standards

IP rating: IP20

PROJECT	
ТҮРЕ	
SPECIFIER	
QUANTITY	
DATE	











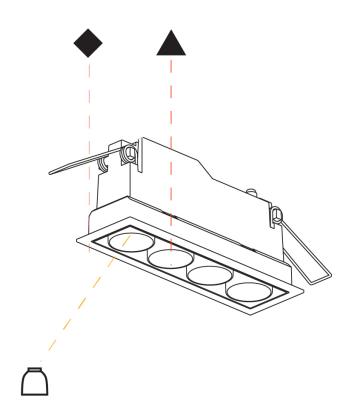




MAGIQ 4 CELL KORONA RECESSED

A35148-

PROJECT
TYPE
SPECIFIER
QUANTITY
DATE





ZANEEN.

MAGIQ 4 CELL KORONA SURFACE

A3D185	-	-	-	-	-	-
base number	Color	Finish	Finish	nes	Finishes	Reflector
	Temperature	Options	(Dian	nond)	(Triangle)	Options

1.To build a product code in our configurator select the specify button on the base model # product page

2. To build a manual product code on this datasheet choose from the options listed below in blue font and add the suffix to the base model #

GENERAL

Series: Magiq	
Subseries: Magiq 4 Cell Korona	
Brand: Prolicht	
Division: Architectural	
Mounting Type: Surface	
Mounting Location: Ceiling	
Subcategory: Flush Mount	

Subcategory, reason mount
PHYSICAL
Shape: Rectangle
Length (mm): 142
Length (in): 5 \(^1/_{16}\)
Width (mm): 42
Width (in): 1 ⁵ / ₈
Height (mm): 109
Height (in): 4 ⁵ / ₁₆
Light Distribution: Direct
Weight (kg): 0.65
Fixture Finish: SSR / BKV / CWI / CRY / HAB / LAG / UFT / ITA / RUA / RUR /

MIC / FTG / MYG / TWT / LOD / PUS / FRO / FUP / KIA / POP / BLS / SPG / MEY / GOH / GUM / CHC / COM / ABZ / JAG / OBR / MOS / ROR

Holder Finish: WHI / BLK

Accent Finish: SSR / BKV / CWI / CRY / HAB / LAG / UFT / ITA / RUA / RUR / MIC / FTG / MYG / TWT / LOD / PUS / FRO / FUP / KIA / POP / BLS / SPG / MEY / GOH / GUM / CHC / COM / ABZ / JAG

Fixture Material: Aluminum Die Cast

ELECTRICAL

Lamp Type: LED (Zhaga Standard)
Input Wattage (W): 13
Total Output Wattage (W): 11.8
Dimming: Tri-Mode (Non-Dimming and Phase Dimming (120Vac only) and 0-10V Dimming)
Driver Included: Yes
Driver Location: Integrated
Driver Type: Constant Current - Universal
Driver Class: Class 1
Input Voltage (V): 120 - 277

LED	
Number of LEDs: 4	
Color Temperature (°K): 2700 / 3000 / 3500 / 4000	
Max. Delivered Lumen (lm): 781 / 843 / 860 / 878	
Nominal Lumen (lm): 880 / 950 / 970 / 990	
CRI: >90 CRI	
Efficiency (%): 80	
Lamp Life (hrs): 50000	
OPTICAL	

Reflector°: 8 / 14 / 34 Adjustability: Fixed

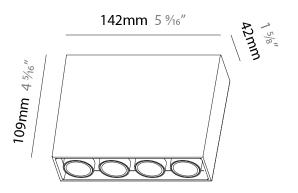
RATINGS AND CERTIFICATIONS

Constant Current (MA): 1050mA

Certified By: Certified for North American Standards IP rating: IP20

PROJECT		
TYPE		
SPECIFIER		
QUANTITY		
DATE		





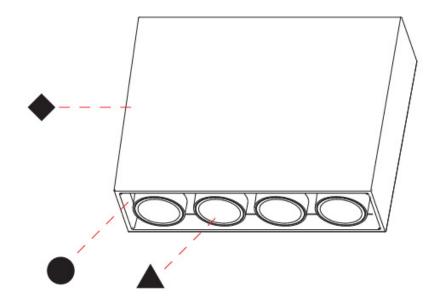




MAGIQ 4 CELL KORONA SURFACE

A3D185-

PROJECT			
TYPE			
SPECIFIER			
QUANTITY			
DATE			







MAGIQ

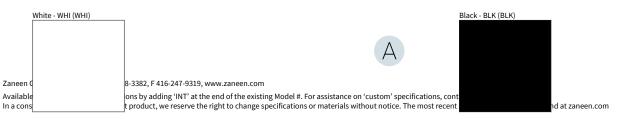
COLOR FINISH CHART

PROJECT				
TYPE				
SPECIFIER				
QUANTITY				
DATE				

Fixture Finish



Holder Finish





MAGIQ 4 CELL KORONA

RECESSED, TRIMLESS, SURFACE

COLOR FINISH CHART

PROJECT			
TYPE			
SPECIFIER			
QUANTITY			
DATE	-	-	

Accent Finish

Sparkling Silver - 01 (SSR)	Black Velvet - 02 (BKV)	Crystal White - 03 (CWI)	Creamy - 04 (CRY)	Hampton Bay - 05 (HAB)	Lagoon - 06 (LAG)
Urban Forest - 07 (UFT)	In the Army - 08 (ITA)	Rusty Angel - 09 (RUA)	Rusty Rush - 10 (RUR)	Milk and Chocolate - 11 (MIC)	Fade to Gray - 12 (FTG)
Mysterious Gray - 13 (MYG)	Twilight - 14 (TWT)	Lost Dream - 15 (LOD)	Purple Sky - 16 (PUS)	Fresh Oh - 17 (FRO)	Funky P 18 (FUP)
Kissing Aphrodite - 19 (KIA)	Poseidon's Paradise - 20 (POP)	Blue Sky - 21 (BLS)	Spring Green - 22 (SPG)	Mellow Yellow - 23 (MEY)	Golden Heart - 24 (GOH)
Gun Metal - 25 (GUM)	Champagne Cream - 26 (CHC)	Copper Mine - 27 (COM)	Ancient Bronze - 28 (ABZ)	Jazz Gold - 29 (JAG)	

Digital: Not all screens are calibrated the same, and therefore, colors will appear differently between screens. **Physical:** When texture is involved, there will be variations in color, character and tone within a product series and between product families. **Gun Metal:** No Gun Metal finish is alike. It combines a mixture of transparent and black color particles which ensures a highly individual effect and no luminaire being identical. **Champagne Cream, Copper Mine, Ancient Bronze + Jazz Gold:** These finishes have slight fading from specific powder coating production. Each luminaire will slightly vary.





MAGIQ

PROJECT
TYPE
SPECIFIER
QUANTITY
DATE

LEGEND

100				-	1 1 1 5 1 1 1 1 1 1 1 1 1 1 1 1 1 1 1 1
<u></u>	floor-mounted	¥	pivotable	⊛	special LED (upon request) RGB, RGBW, tunable, gold+, meat+, art+, fashion+
7	wall and ceiling: recessed and surface mounted	C	rotating	0	warm dim / natural dimming LED
\uparrow	ceiling-mounted and wall-mounted	Œ	illuminate tilted	0	rechargeable battery powered
\rightarrow	wall-mounted	I	color of suspension cable	in the second	fixture with natural vivid LED (upon request)
Y	omni-directional light distribution	1	length of suspension cable	CRI	color rendering index
À	direct light distribution	Δ	reflector degree selection	℃	color temperature
X	direct/indirect light distribution	s s	super spot	(LM)	lumen (luminous flux)
Y	indirect light distribution	*	lens	₩	efficacy (lumens per watt)
	asymmetric light distribution	8	lens pack	UGR	Unified Glare Rating (UGR) range from 5-40
$\overline{\Lambda}$	aura light distribution	0	shine ring	*	marine grade (AISI 316 stainless steel)
R	round wall or ceiling cut-out	\odot	integrated shine ring with diffuser	30	walk on
\Box	square wall or ceiling cut-out		free individual colors 01-29	②	drive on
4	the supplied jig specifies the cutout dimensions	Ĉ	individual colors: 00 (free of charge), 01-25 (extra charge)	DSC	Dark Sky Compliance
□ ←,→	minimum distance (meters) lamp - object	♦	luminaire part to be colored (F1)	Ġ	Americans with Disabilities Act (less than 4" off the wall located between 27"-84" from floor)
$\hat{\pm}$	recessed depth		luminaire part to be colored (F2)		lamp protected against explosion
<u></u>	ceiling thickness in mm		luminaire part to be colored (F3)	4	blown glass using traditional methods by master glass blower
1	ceiling thickness selection		luminaire part to be colored (F4)	()	acoustic material
	dimmable DP (phase), DV (0-10V), DD (dali), DS (step-dim)	•	luminaire part to be colored (F5)		protection class I, protection insulation
	included or excluded LED driver/transformer/ control gear	•	color of 3-circuit adaptor		protection class II, protection insulation
8	separately switchable	\odot	indirect diffuser		ETL Certified to UL and CSA Standards
•	sensor	0	direct diffuser	շ (Մ) սո	UL Certified to UL and CSA Standards
	remote control	1	ball-proof (upon request)	(II)	CSA Certified to UL and CSA Standards
9	available upon request	O	accessory	Z	Certified for North American Standards

IP RATING

IP20	protected against ingress of solid bodies greater than 12.5mm (finger)
IP33	protected against ingress of solid bodies greater than 2.5mm protected against sprays of water up to 60 degrees from the vertical (rain)
IP40	protected against ingress of solid bodies greater than 1mm (wire) no protection against the ingress of moisture
IP43	protected against ingress of solid bodies greater than 1mm (wire) protected against sprays of water up to 60 degrees from the vertical (rain)
IP44	protected against ingress of solid bodies greater than 1mm (wire) protected against water splashed from all directions
IP54	protected against limited ingress of dust (wet rooms/covered outdoor areas) protected against water splashed from all directions
IP65	protected against ingress of dust protected against jets of water
IP66	protected against ingress of dust protected against powerful jets of water or heavy seas
IP67	protected against ingress of dust protected against immersion of water between 15cm - 1m for 30 minutes
IP68	protected against ingress of dust protected against immersion of water under pressure for long periods

IK RATING

above the surface)

IK02	above the surface)
IK03	protected against 0.35 joules impact (equivalent to 0.25kg mass dropped from 140mm above the surface)
IK04	protected against 0.5 joules impact (equivalent to 0.25kg mass dropped from 200mm above the surface) $$
IK05	protected against 0.7 joules impact (equivalent to 0.25kg mass dropped from 280mm above the surface)
IKO6	protected against 1 joules impact (equivalent to 0.25kg mass dropped from 400mm above the surface)
IK07	protected against 2 joules impact (equivalent to 0.5kg mass dropped from 400mm above the surface) $$
IK08	protected against 5 joules impact (equivalent to 1.7kg mass dropped from 300mm above the surface) $$
IK09	protected against 10 joules impact (equivalent to 5.0kg mass dropped from 200mm above the surface)

protected against 20 joules impact (equivalent to 5.0kg mass dropped from 400mm above the surface)

protected against 0.14 joules impact (equivalent to 0.25kg mass dropped from 56mm

protected against 0.2 joules impact (equivalent to 0.25kg mass dropped from 80mm